

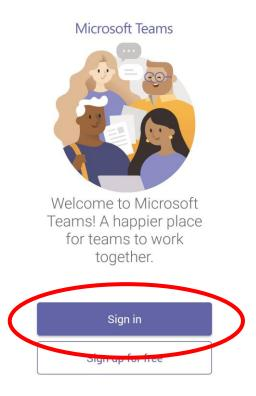
How to use Microsoft Teams

Download Microsoft Teams from the App or Play Store:



Microsoft Teams Hub for teamwork Microsoft Corporation #3 in Business ***** 4.8, 319.9K Ratings Free

Once you have downloaded it, click on "Sign in":



Sign in using your college email account (UNumber@wigan-leigh.ac.uk) and your regular college password:



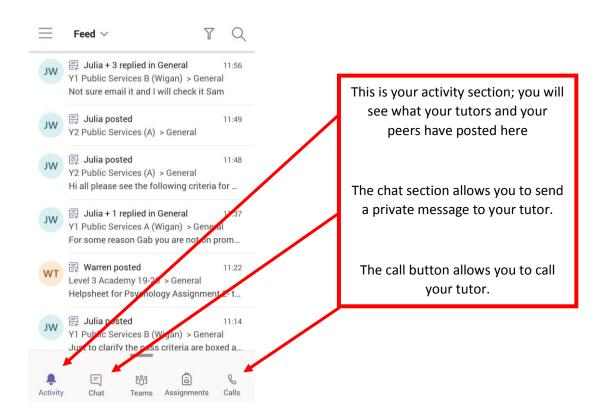
Sign in with your organizational account

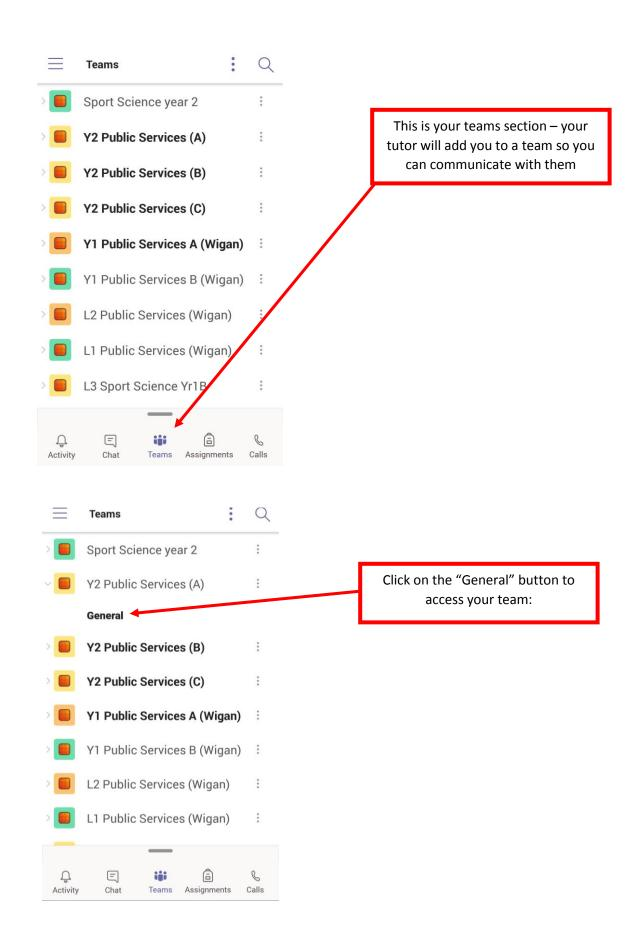
someone@example.com	
Password	

Sign-in using your full username. Eg, username@wigan-leigh.ac.uk

Sign in

You may also be asked for you your <u>college username</u> and <u>password</u> again. This is just your UNUMBER and your regular college password.





General Image: Construction of the services (A) Y2 Public Services (A) Image: Construction of the services (A)	
POSTS FILES MORE	
AS Adam Simpkin : 08:44 404 this morning please	Make sure you click this to receive notifications from your team. If you do not then you will not be kept updated.
Julia Waygood : 11:48 Hi all please see the following criteria for Media that the group are outstanding. You	Click here to send a message to your team.
MUST have this submitted by Tuesday 24th March. If you have any issues or need any specific guidance then please contact me via teams. Once you have completed the work you can email it to me at j.waygood@wigan-leigh.ac.uk.	
You can see what criteria link to what	
See more	

How to Access and Submit an Assignment on Teams

- 1. Go to your regular Microsoft Teams channel where your tutor will post regular communication on work that needs to be complete.
- 2. You will see the assignment posted on your feed (please see below). To view the assignment, click "View assignment":

Assignments 09:05	ຍິດີອີ
Fitness Assignment 1	
Due Mar 19	
View assignment	
< ← Reply	Ľ

3. You Can also access the assignments by clicking "more on the tab in your teams" – Your assignments will load up in order of the nearest deadline:


\leftarrow	Genera TEAMS E		Ĵ	:	
POS	TS	FILES	MOR	E	
					\mathbf{N}
		— Last read —			
â,	Assign ^{09:05}	ments	ĉ	;;	
Fitnes	ss Assig	nment 1			
Due N	/lar 19				
View	assignme	ent			

- 4. When you click on the assignment, you will see this view (see below). You will see the following information:
 - a. Assignment title
 - b. Deadline
 - c. The resources

<	Assignment Test	Hand in
Fitnes	ss Assignment 1	
Due tomo	prrow at 16:30	
Instruction	S	
-		
documen	ssignment you must complete t and submit it by the deadline	
documen My work	t and submit it by the deadline	
documen My work	t and submit it by the deadline Booking Form.docx	
documen My work	t and submit it by the deadline Booking Form.docx	

- To complete the assignment, click on the resource and you will be able to edit the document live on your phone (you will need to have downloaded the Microsoft Word or PowerPoint App on your phone – PLEASE SEE OTHER DOCUMENT ON HOW TO DO THIS)
 - a. Please note your word document will save automatically to the assignment section on teams. If you want to come back to it later, just click back on the resource and your work will still be there.

<	Assignment Test	Hand in
Fitnes	ss Assignment 1	
Due tomo	prrow at 16:30	
Instruction	S	
	ssignment you must complete t t and submit it by the deadline	3
My work		
🖷 3G	Booking Form.docx	
+ Add w	vork	
Points		
No points	5	



6. When you are ready to submit your assignment, press "hand in" at the top. Your tutor will mark your work for you.

<	Assignment Test	Hand in
Fitne	ss Assignment 1	
Due tom	orrow at 16:30	
Instruction	ns	
	assignment you must complete t nt and submit it by the deadline	
My work		
2 30	Booking Form.docx	
+ Add v	work	
Points		